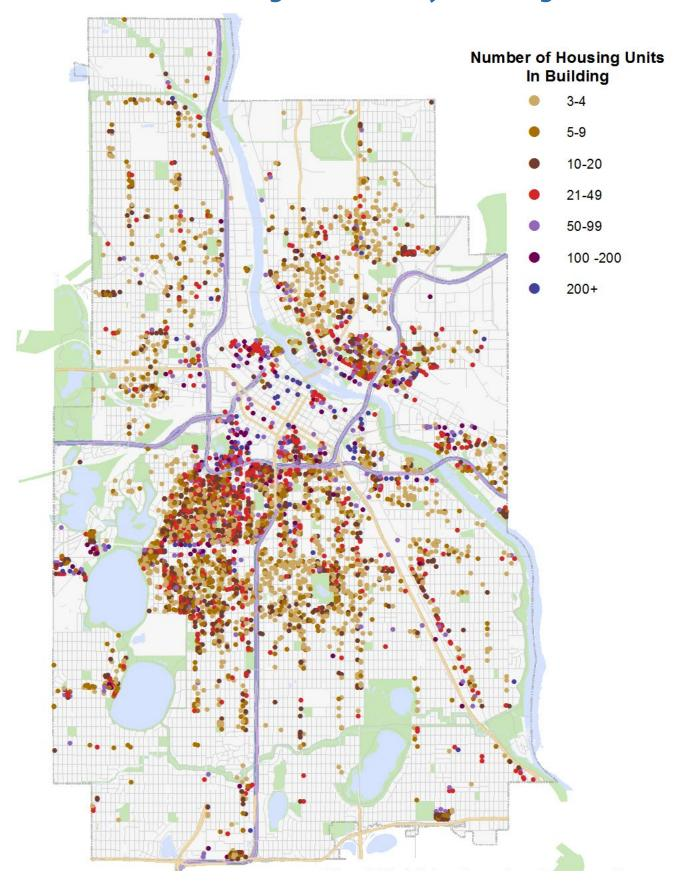






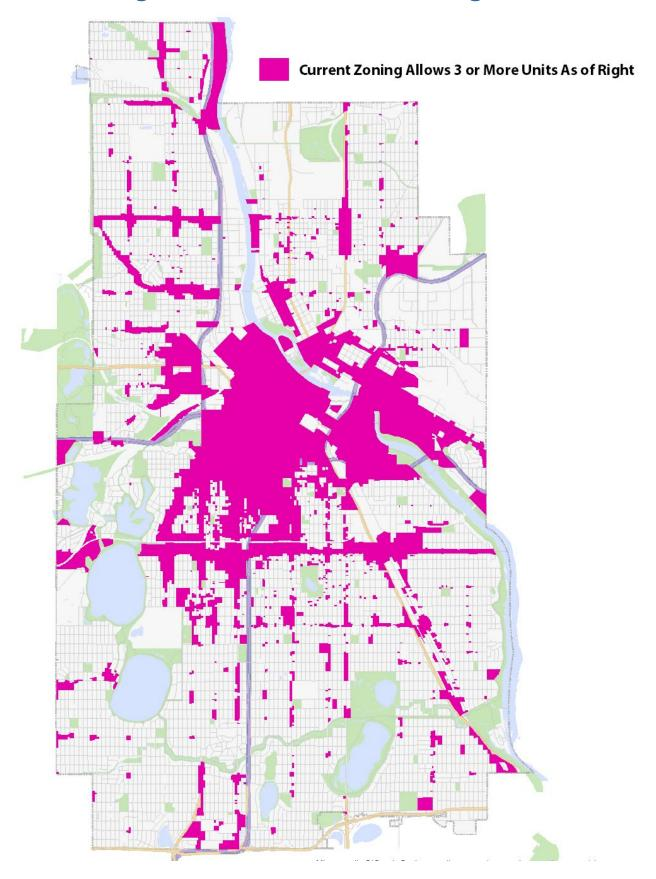
Distribution of Existing Multifamily Housing







Current Zoning Where a 3+ Unit Building Can Be Built







Single

Family

77

2,540

19,619

35,746

17,248

Total

12,773

58,116

61,028

44,809

20,378

minneapolis 2040

Multi-

Family

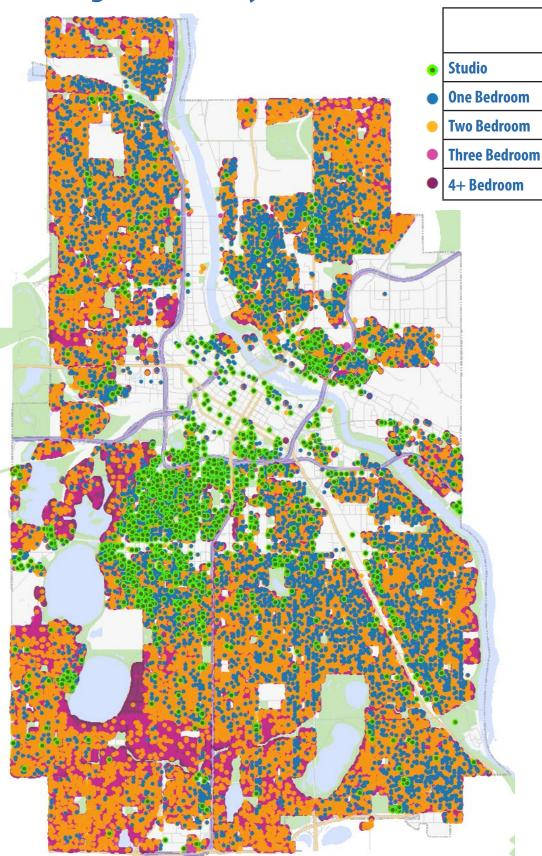
12,696

55,576

41,409

9,063

3,130







12,773

58,116

61,028

44,809

20,378

Single

Family

77

2,540

19,619

35,746

17,248

minneapolis 2040

Multi-

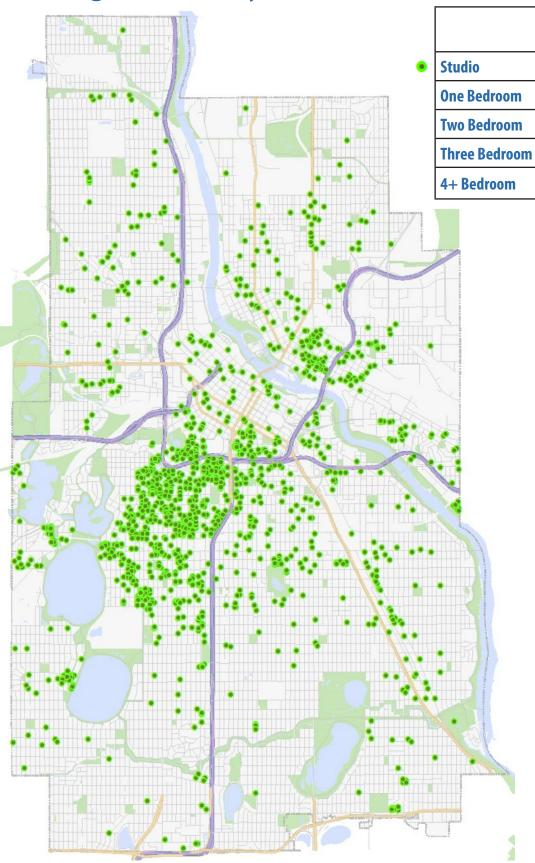
Family 12,696

55,576

41,409

9,063

3,130







Single

Family

77

2,540

19,619

35,746

17,248

Total

12,773

58,116

61,028

44,809

20,378

minneapolis 2040

Multi-

Family

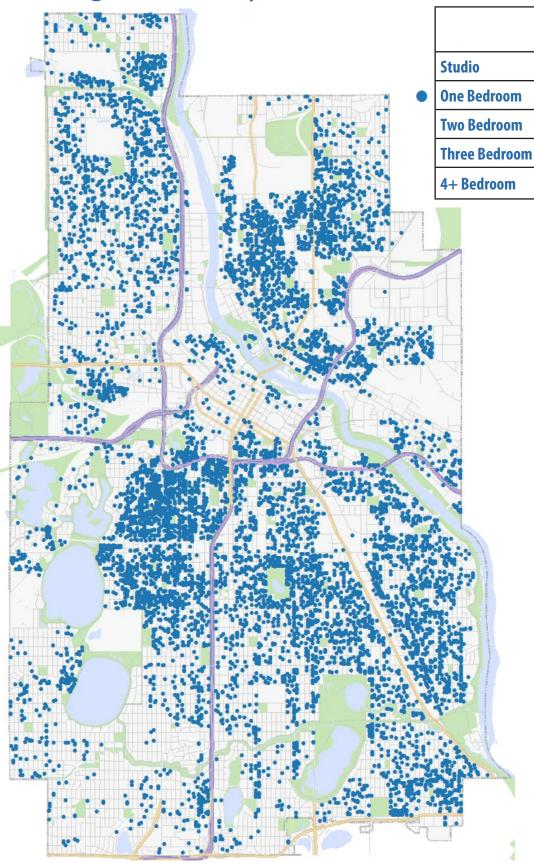
12,696

55,576

41,409

9,063

3,130







12,773

58,116

61,028

44,809

20,378

Single

Family

77

2,540

19,619

35,746

17,248

minneapolis 2040

Multi-

Family

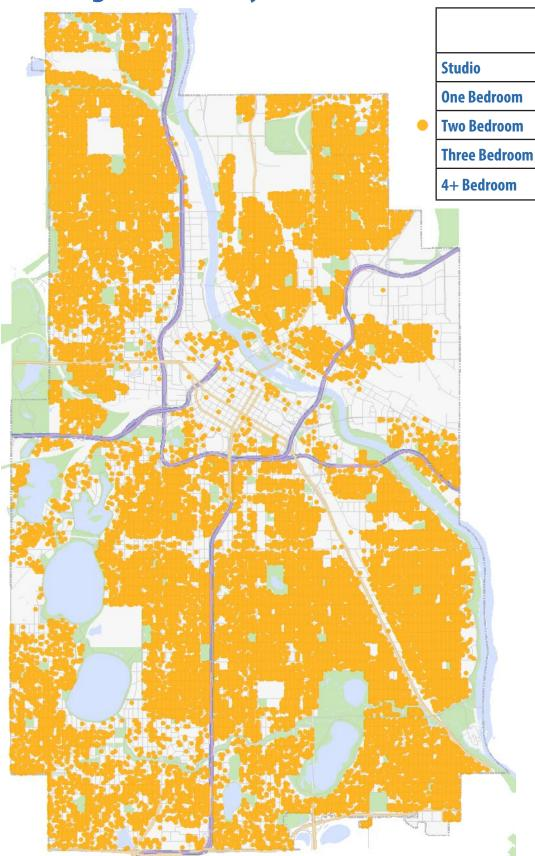
12,696

55,576

41,409

9,063

3,130







12,773

58,116

61,028

44,809

20,378

Single

Family

77

2,540

19,619

35,746

17,248

minneapolis **2040**

Multi-

Family

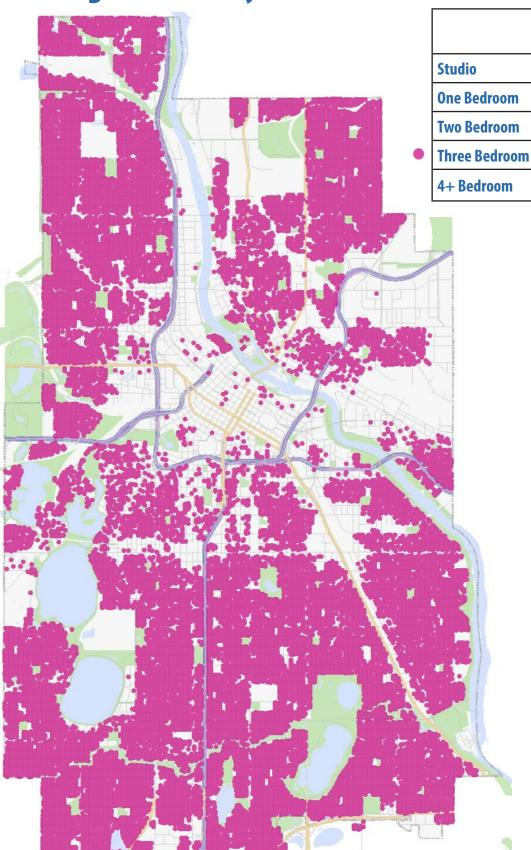
12,696

55,576

41,409

9,063

3,130







12,773

58,116

61,028

44,809

20,378

Single

Family

77

2,540

19,619

35,746

17,248

minneapolis 2040

Multi-

Family 12,696

55,576

41,409

9,063

3,130

