Learn More Housing Rental Affordability by Minneapolis Neighborhood

Black or African American

Changes in Rental Affordability by Race/Ethnicity between 2000 and 2014

Typical renting household for each race/ethnicity can afford 50% or more of the housing units in this neighborhood

For example, in 2000 the median household renter income for Blacks or African Americans was \$26,729. This results in an affordable rent threshold of \$688. The neighborhoods in orange had at least 50 percent of their housing units with rents at or below \$688.

All dollar values shown in 2014 dollars

Analysis completed in October 2016 by the Center for Urban And Regional Affairs (CURA).

More information and additional analysis can be found at:

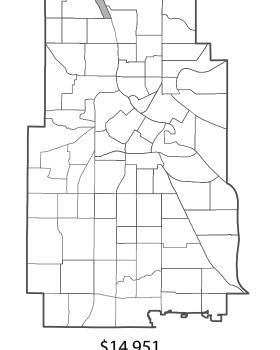
http://www.cura.umn.edu/gentr ification

Data Source: Census 2000 and 5-yr ACS 2010-2014



Median Renter Income: Affordable rent threshold:

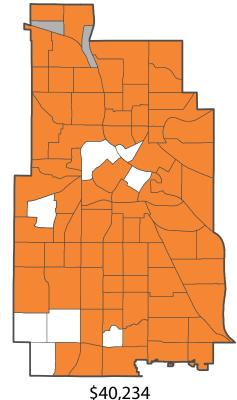
> 2014 Median Rent: \$854



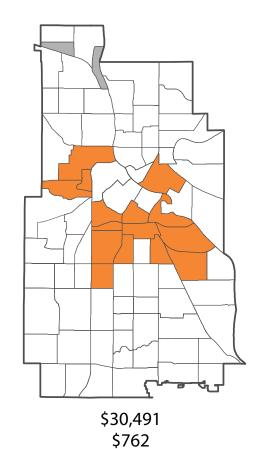
\$26,729

\$688

Hispanic or Latino



\$1,006



Median Renter Income: Affordable rent threshold: \$14,951 \$374





